RJ Field

Ethernet Connection System for Harsh Environment The Industrial Ethernet Solution

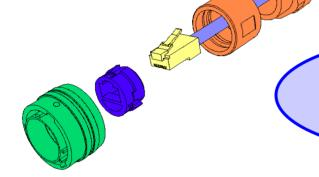
Description

The RJField connector allows you to use an Ethernet Class D / Cat. 5e connection for 10 BaseT.100 BaseTX or 1000 BaseT networks in harsh environments:

- Sealed against fluids and dusts (IP67)
- Shock. Vibration and Traction resistant
- · No cabling operation in field and no tools required
- Mechanical Coding / Polarization (4 positions)

With the patented RJStop® system you can use a standard RJ45 cordset in a metallic plug which will protect it from shocks, dust and

RJF awarded "Best Automatic **Control Component**" No hazardous in-field cabling and grounding! **NEW** http://www.RJField.com



Transform your RJ45 cordset into a Harsh **Environment Connector**

This metallic plug is connected into a receptacle, using a fast 1/4 turn bayonet coupling mechanism (MIL-C-26482 type) providing both "audible and visual" coupling.

On the receptacle, one female RJ45 is soldered onto a PCB allowing for the following back terminations:

- another female RJ45
- a RJ45 cordset
- a solder termination

The RJ45 cordset shielding is transmitted to the RJ45 receptacle through lateral grounding fingers. For an outstanding EMI protection, the conductive plating versions (Ni and Cd) with metallized receptacle inserts transmit the shielding to the connector shells and finally to the panel.

Applications

- Robotics
- Industrial Process Control
- CNC Machines
- Machine Tool
- Motion Control
- Data Acquisition and Transmission in Harsh Environment
- Tele-maintenance
- · Warehousing / Logistics

Amphenol

Main Characteristics

Data Transmission

10 BaseT, 100 BaseTX and 1000 BaseT networks
 Cat 5e per TIA/EIA 568B and ClassD per ISO/IEC 11801

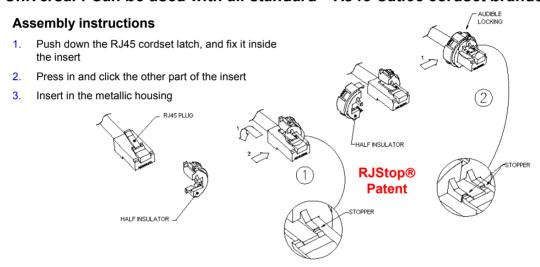
Mechanical

- Bayonet coupling ("Audible & Visual" coupling signal)
- 4 mechanical Coding / Polarization possibilities by the user (insert rotation)
- RJ45 cordset retention in the plug: 100 N in the axis
- · Mating cycles: 500 min

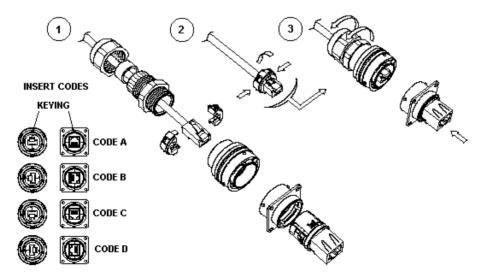
Environmental Protection

- · Sealing: IP67 with recommended 5 to 12 mm cable diameter
- Salt Spray: 48 h with Nickel plating
 - > 96 h with black coating
 - > 500 h with hard anodic coating and Cadmium
- Fire retardant / Low Smoke : UL94 V0 and NF F 16 101 & 16 102
- Vibrations: 10 500 Hz, 10 q, 3 axes: no discontinuity > 10 nano s.
- Shocks: IK06: drop of a 250 g weight from 40 cm [15.75 in] height onto mated pair of connectors
- · Humidity: 21 days, 43°C, 98% humidity
- Thermal Shock: 5 cycles at -40°C / +100°C
- Temperature Range : -40°C / +85°C

Universal: Can be used with all standard * RJ45 Cat.5e cordset brands



Easy and Safe: No field cabling tools required



^{*} The RJStop® system allows the use of standard RJ45 cordsets regardless their Brand. However, Amphenol Socapex can provide Cat5- 5e cordset with reinforced jacket to be used in harsh environments (shocks, oils, fuel,...). Please consult



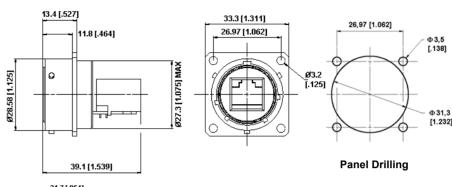
Plug

Shell type 6 With Plastic or Metal Gland

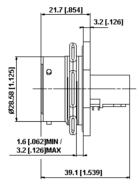
57.8 [2.275] Fully Assembled Ø34.9 [1.374] 914.8 [.583]

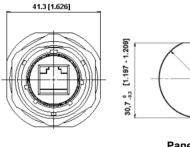
Receptacle

Square flange receptacle 4 mounting holes Shell type 2



Jam nut receptacle Shell type 7

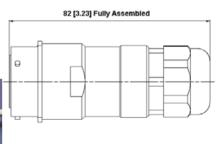


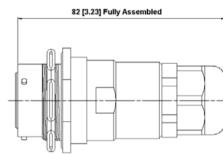


Φ32 ^{+0,3}
[1.260 - 1.272 **Panel Drilling**

IP67 In line receptacle: Shell type 2PE and 7PE with **Plastic or Metal Gland**



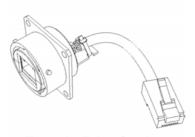




Back Termination



Type 1: Female RJ45



Type 2: RJ45 Cordset



Type 2 - 00 : Solder - 8 tined holes

Notes: - Type 1 is also available with 90° female RJ45: please consult factory for details

- Type 2 without RJ45 plug at the end of the cable is also available : please consult factory for details

Part Number Code

Series RJF 2 В 03 100 BTX **RJField** Shell Type 6: Plug 6M: Plug, Metal Gland 2: Receptacle, 4 mounting holes 2PE: IP67 In line Receptacle, 4 mounting holes 2PEM: IP67 In line Receptacle, 4 mounting holes, Metal Gland 7: Receptacle, Hexagonal nut mounting 7PE: IP67 In line Receptacle, Hexagonal nut mounting 7PEM: IP67 In line Receptacle, Hexagonal nut mounting, Metal Gland Back Terminations (For Receptacles only) 1: Female RJ45 2: RJ45 Cordset **Shell Finishes** B: Black Coating A: Hard Anodic Coating N: Nickel (Note: with this version, the inserts are metallized) G: Olive Drab Cadmium (Note: with this version, the inserts are metallized) Cordset Length (For Receptacles with "2" Back Termination only) 03: 0.3 meters [11.81 inches] 05: 0.5 meters [19.68 inches] 10: 1 meter [39.37 inches] 15 : 1.5 meters [59.05 inches] 00: 8 tined holes at the rear of the PCB to solder the cable Cabling Configuration (For "2" Receptacles only) 100BTX: 10/100 Base TX 568A 568B

Examples: - Black Plug: RJF 6 B

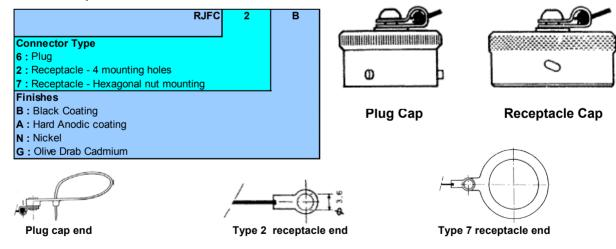
- Black square flange receptacle, Female RJ45 Back termination: RJF 2 1 B

- Olive Drab Cadmium jam nut receptacle, 1.5 m [59.05"] 100 BTX cordset termination: RJF 7 2 G 15 100BTX
- Black in line square flange receptacle, 30 cm [11.81"] 568B cordset termination: RJF 2PE 2 B 03 568B
- Nickel jam nut receptacle, solder termination: RJF 7 2 N 00

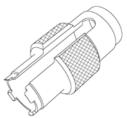
Accessories

HOW TO ORDER

Metallic Caps



- Panel Gasket for type 2 Receptacle (Thickness: 0.6mm
 [.024]): Part No. <u>JE 18</u>
- Insert removal tool : Part No. RJF ODE
- Cat5 and 5e cordsets with reinforced jacket for harsh environments applications (shocks, oils, fuel, ...). Please consult corresponding data sheet.



Mouser Electronics

Authorized Distributor

Click to View Pricing, Inventory, Delivery & Lifecycle Information:

Amphenol:

RJF7PE1G RJF72N00 RJF72B00 RJF7PE2B10100BTX RJF71RAB RJF21RAB